

City Council Chief Clerk's Office 402 City Hall Philadelphia, PA 19107

BILL NO. 240181
Introduced March 14, 2024
Councilmember Gilmore Richardson for
Council President Johnson
Referred to the
Committee of the Whole
AN ORDINANCE

To adopt a Fiscal 2025 Capital Budget.

THE COUNCIL OF THE CITY OF PHILADELPHIA HEREBY ORDAINS:

SECTION 1. A Capital Budget for the Fiscal Year 2025, totaling five billion, four hundred fifty-six million, four hundred forty-nine thousand dollars (\$5,456,449,000), is hereby adopted as set forth in the attached Exhibit "A."

SECTION 2. General Provisions

- (1) The amounts shown in this ordinance under the column entitled "2025" are hereby appropriated for the purposes shown and shall be available for encumbrance and expenditure upon the effective date of this ordinance for the Capital Fiscal Year defined as July 1, 2024 through June 30, 2025.
- (2) Administrative preparation for projects supported by funds appropriated in this budget may begin prior to July 1, 2024, provided that all contracts executed hereunder prior to July 1, 2024 shall contain the provision that no work shall commence under such contract prior to July 1, 2024 or become an obligation of the City unless the Director of Finance certifies that there is an approved Fiscal Year appropriation with an available funding source allocated.
- (3) The Director of Finance and the City Controller are authorized to approve encumbrances and expenditures for the appropriated purposes to the limit of the amounts shown but only to the extent that loans have been authorized and to the extent other funds have been certified to be available.

- (4) To the extent that a project includes "CT" or "XT" funds which were encumbered or expended in the prior fiscal year, the Director of Finance may decrease the appropriation for such project by such amounts. The Director of Finance shall place such amounts, for bookkeeping purposes, in a reserve account under the Office of the Director of Finance and such amounts may not be used for any project. Within one week of taking any action authorized by this subsection (4), the Director of Finance shall provide written notice to the President and all members of Council, with a copy to the Chief Clerk of Council, detailing such action.
- (5) None of the "Other Than City Funds" herein appropriated for projects which are dependent on funding by grants from Federal "FB" and "FT" and/or State "SB" and "ST," and/or private "PB" and "PT," and/or other governments and agencies "TB" and "TT," as authorized in the Capital Budget, shall be encumbered or expended until receipt of a formal grant award, and the funding allocation is limited by the award amount and the appropriation authorized. The Director of Finance shall provide written proof of every such formal grant award to the President and all members of Council, with a copy to the Chief Clerk of Council, prior to any encumbrance or expenditure supported by such award.
- (6) Except for "City Funds" the amount shown in the column "2025" shall be treated as receivables for financing purposes.
- (7) The Director of Finance is authorized to approve encumbrances and expenditures for appropriated purposes designated as funded by Revolving Fund "Z," provided that the total does not exceed the amount of cash receipts available and that the fund has been established as a revolving fund.

BILL NO. 240181 continued


			-
FY	hi	hit	Δ


CXI	TIDIT A	
Sou	rce of Funds	2025
		(in thousands)
City	Funds-Tax Supported	
CT	Carried Forward Loans	583,382
CR	Operating Revenue	541,052
CN	New Loans	295,665
CA	Prefinanced Loans	-
A	PICA Prefinanced Loans	557
City	r Funds-Self Sustaining	
XT	Self-Sustaining Carried Forward Loans	1,201,542
XR	Self Sustaining Operating Revenue	146,945
XN	Self Sustaining New Loans	1,096,055
Oth	er City Funds	
Z	Revolving Funds	55,000
Oth	er Than City Funds	
TT	Carried Forward Other Government	36,459
TB	Other Government	1,600
ST	Carried Forward State	336,765
SB	State	71,904
PT	Carried Forward Private	139,017
PB	Private	14,995
FT	Carried Forward Federal	672,295
FB	Federal	263,216
	·	

TOTAL-ALL FUNDS 5,456,449

Note: Line numbers and amounts not shown are not subject to budget appropriation. Off-budget amounts are not shown in this FY2025 Capital Budget ordinance, but they are shown in the FY2025-2030 Capital Program ordinance.

	2025
ART MUSEUM	\$x000
ART MUSEUM COMPLEX - CAPITAL	ı
1 Philadelphia Museum of Art - Building Rehabilitation	2,000 2,000 CN
1A Philadelphia Museum of Art - Building Rehabilitation-	FY24 2,000 2,000 CT
ART MUSEUM COMPLEX - CAPITAL	4,000 2,000 CN 2,000 CT
ART MUSEUM	4,000 2,000 CN 2,000 CT






		2025
COI	MMERCE	\$x000
СОМ	MERCIAL DEVELOPMENT	
3	Neighborhood Commercial Centers - Site Improvements	1,500 1,500 CN
5A	Neighborhood Commercial Centers - Site Improvements-FY24	1,000 1,000 CT
3B	Neighborhood Commercial Centers - Site Improvements-FY23	6,160 5,000 CR 1,160 CT
6C	Neighborhood Commercial Centers - Site Improvements-FY22	1,875 1,875 CT
3D	Neighborhood Commercial Centers - Site Improvements-FY19	1,728 1,728 CR
3E	Neighborhood Commercial Centers - Site Improvements-FY16	5,189 1,850 PT 3,339 ST
6F	Neighborhood Commercial Centers - Site Improvements-FY14	717 717 CT
СОМ	MERCIAL DEVELOPMENT	18,169 1,500 CN 6,728 CR 4,752 CT 1,850 PT 3,339 ST
INDU	VSTRIAL DEVELOPMENT	1
7	Industrial Districts	500 500 CN
7A	Industrial Districts-FY24	500 500 CT
7B	Industrial Districts-FY23	500 500 CT
7C	Industrial Districts-FY22	500 500 CT
7D	Industrial Districts-FY21	1,000 1,000 CT

		2025
		\$x000
Æ	Industrial Districts-FY17	3,000
		800 FT
		2,200 ST
'F	Industrial Districts-FY16	1,000
		1,000 ST
3	Navy Yard Infrastructure Improvements	1,500
		1,500 CN
8A	Navy Yard Infrastructure Improvements-FY17	8,200
		3,900 FT
		4,300 ST
10	PIDC Landbank Improvements, Engineering and Administration	15,000
		15,000 Z ■
1	PIDC Landbank Acquisition & Improvements	40,000
		40,000 Z
NDU	STRIAL DEVELOPMENT	71,700
		2,000 CN
		2,500 CT
		4,700 FT
		7,500 ST
		55,000 Z
VATE	ERFRONT IMPROVEMENTS	-
12	Central Delaware River Waterfront	19,800
		19,800 CN
12A	Central Delaware River Waterfront-FY24	8,500
		8,500 CT
12B	Central Delaware River Waterfront-FY23	1
		1 CT
2C	Central Delaware River Waterfront-FY17	5,110
		5,110 PT
2D	Central Delaware River Waterfront-FY16	25,000
		25,000 FT

		2025
		\$x000
13	Schuylkill River Waterfront	4,145
		1,800 CN
		666 FB
		25 PB
		1,654 SB
13A	Schuylkill River Waterfront-FY24	2,000
		1,000 CT
		1,000 ST
13B	Schuylkill River Waterfront-FY23	4,000
		3,000 CT
		1,000 ST
13C	Schuylkill River Waterfront-FY22	1,000
		1,000 ST
13D	Schuylkill River Waterfront-FY21	12,000
		3,500 PT
		8,500 ST
3E	Schuylkill River Waterfront-FY20	18,038
		3,038 CR
		14,000 FT
		1,000 ST
13F	Schuylkill River Waterfront-FY19	5,000
		4,000 PT
		1,000 ST
13G	Schuylkill River Waterfront-FY17	16,550
		4,500 FT
		12,050 ST
13H	Schuylkill River Waterfront-FY16	1,500
		500 FT
		1,000 ST
14	North Delaware River Waterfront	700
		700 CN
14A	North Delaware River Waterfront-FY24	500
		500 CT
14B	North Delaware River Waterfront-FY22	127
		127 CT
14C	North Delaware River Waterfront-FY17	3,420
a 8127		2,470 FT
		350 PT
		600 ST



		2025
FIN.	ANCE	\$x000
CAPI.	TAL PROJECTS	r
15	Improvements to Facilities	1,600 1,600 CN
15A	Improvements to Facilities-FY24	21,500 20,500 CR 1,000 CT
15B	Improvements to Facilities-FY23	62,200 60,700 CR 1,500 CT
15C	Improvements to Facilities-FY22	30,155 3,995 CR 1,160 CT 25,000 FT
15D	Improvements to Facilities-FY21	6,000 6,000 CR
15E	Improvements to Facilities-FY20	12,752 11,822 CR 930 CT
15F	Improvements to Facilities-FY19	6,235 2,913 CR 1,056 CT 2,047 PT 219 TT
15G	Improvements to Facilities-FY18	375 375 CT
15H	Improvements to Facilities-FY17	1,112 1,112 CT
151	Improvements to Facilities-FY16	500 500 CT
15J	Improvements to Facilities-FY15	119 119 CT
15K	Improvements to Facilities-FY14	140 140 CT
16	City Council - ITEF CD1	650 650 CN

		2025
		\$x000
16A	City Council - ITEF CD1-FY24	1,150 1,150 CT
16B	City Council - ITEF CD1-FY23	510 510 CT
16C	City Council - ITEF CD1-FY22	160 160 CT
16D	City Council - ITEF CD1-FY21	55 55 CT
16E	City Council - ITEF CD1-FY20	47 47 CT
16F	City Council - ITEF CD1-FY19	67 67 CT
16G	City Council - ITEF CD1-FY18	20 20 CT
16H	City Council - ITEF CD1-FY17	145 145 CT
161	City Council - ITEF CD1-FY16	27 27 CT
16J	City Council - ITEF CD1-FY14	1 1 CT
16K	City Council - ITEF CD1-FY13	2 2CT
17	City Council - ITEF CD10	650 650 CN
17A	City Council - ITEF CD10-FY24	1,204 1,204 CT
17B	City Council - ITEF CD10-FY23	476 476 CT
17C	City Council - ITEF CD10-FY22	171 171 CT
17D	City Council - ITEF CD10-FY21	208 208 CT
17E	City Council - ITEF CD10-FY20	504 504 CT

7		2025
		\$x000
17F	City Council - ITEF CD10-FY19	510
		510 CT
7G	City Council - ITEF CD10-FY18	109
		109 CT
17H	City Council - ITEF CD10-FY17	82 82 CT
		0201
171	City Council - ITEF CD10-FY15	6 6 CT
17J	City Council - ITEF CD10-FY13	16 16 CT
17K	City Council - ITEF CD10-FY12	2 2 CT
I7L	City Council - ITEF CD10-FY06	45 45 CT
		4501
7M	City Council - ITEF CD10-FY03	3 3 CT
18	City Council - ITEF CD2	- 650 650 CN
	0" 0 " ITEE 000 EVA	1,150
I8A	City Council - ITEF CD2-FY24	1,150 CT
100	O't. Coursell ITEE CD2 EV22	560
I8B	City Council - ITEF CD2-FY23	560 CT
	City Council - ITEF CD2-FY22	_
I8C	Gity Council - THEF CD2-F 122	41 CT
I8D	City Council - ITEF CD2-FY21	51
OD	Only Countries (DET 12)	51 CT
18E	City Council - ITEF CD2-FY20	3
-	•	3 CT
8F	City Council - ITEF CD2-FY19	123
	8	123 CT
8G	City Council - ITEF CD2-FY18	81
		81 CT
8H	City Council - ITEF CD2-FY17	71
		71 CT

02		2025	
		\$x000	
181	City Council - ITEF CD2-FY16		
		19 CT	
8J	City Council - ITEF CD2-FY15	225	
		225 CT	
18K	City Council - ITEF CD2-FY14	125	
		125 CT	
18L	City Council - ITEF CD2-FY13	9 9 CT	
M8I	City Council - ITEF CD2-FY12	41 41 CT	
		the state of the s	
18N	City Council - ITEF CD2-FY11	141 141 CT	
	men in the property agreement to property		
180	City Council - ITEF CD2-FY10	1 1 CT	
	CIVIC CONTRACTOR OF CONTRACTOR	0 500-10	
19	City Council - ITEF CD3	650 650 CN	
19A	City Council - ITEF CD3-FY24	1,150	
	A second	1,150 CT	
19B	City Council - ITEF CD3-FY23	510	
		510 CT	
19C	City Council - ITEF CD3-FY22	229	
		229 CT	
19D	City Council - ITEF CD3-FY21	255	
		255 CT	
19E	City Council - ITEF CD3-FY20	510 540 OT	
		510 CT	
19F	City Council - ITEF CD3-FY19	475 475 CT	
		475 CT	
19G	City Council - ITEF CD3-FY18	270 270 CT	
		270 CT	
19H	City Council - ITEF CD3-FY16	200 200 CT	
		200 C1	
191	City Council - ITEF CD3-FY15	78 78 CT	
		7801	


		2025
		\$x000
19J	City Council - ITEF CD3-FY14	410 410 CT
19K	City Council - ITEF CD3-FY13	113 113 CT
20	City Council - ITEF CD4	650 650 CN
20A	City Council - ITEF CD4-FY24	1,150 1,150 CT
20B	City Council - ITEF CD4-FY23	500 500 CT
20C	City Council - ITEF CD4-FY22	219 219 CT
20D	City Council - ITEF CD4-FY20	66 1 CT 65 TT
20E	City Council - ITEF CD4-FY19	140 140 CT
20F	City Council - ITEF CD4-FY18	34 34 CT
20G	City Council - ITEF CD4-FY17	39 39 CT
20H	City Council - ITEF CD4-FY16	4 4 CT
201	City Council - ITEF CD4-FY15	120 120 CT
20J	City Council - ITEF CD4-FY14	107 107 CT
20K	City Council - ITEF CD4-FY13	27 27 CT
20L	City Council - ITEF CD4-FY00	70 70 CT
21	City Council - ITEF CD5	650 650 CN

		2025
97.		\$x000
21A	City Council - ITEF CD5-FY24	1,150 1,150 CT
21B	City Council - ITEF CD5-FY23	428 428 CT
21C	City Council - ITEF CD5-FY22	255 255 CT
21D	City Council - ITEF CD5-FY21	255 255 CT
21E	City Council - ITEF CD5-FY20	510 510 CT
21F	City Council - ITEF CD5-FY19	2,010 1,500 CR 510 CT
21G	City Council - ITEF CD5-FY18	345 345 CT
21H	City Council - ITEF CD5-FY17	250 250 CT
211	City Council - ITEF CD5-FY16	373 373 CT
21J	City Council - ITEF CD5-FY15	45 45 CT
21K	City Council - ITEF CD5-FY14	340 340 CT
21L	City Council - ITEF CD5-FY12	210 210 CT
21M	City Council - ITEF CD5-FY11	41 41 CT
21N	City Council - ITEF CD5-FY10	1 1 CT
22	City Council - ITEF CD6	650 650 CN
22A	City Council - ITEF CD6-FY24	1,150 1,150 CT
22B	City Council - ITEF CD6-FY23	510 510 CT

		2025
		\$x000
22C	City Council - ITEF CD6-FY22	90
	•	90 CT ■
22D	City Council - ITEF CD6-FY21	1
		1 CT
22E	City Council - ITEF CD6-FY20	1
		1 CT
22F	City Council - ITEF CD6-FY18	238 238 CT
22G	City Council - ITEF CD6-FY17	322 322 CT
22H	City Council - ITEF CD6-FY16	32 32 CT
20	O't-O	
23	City Council - ITEF CD7	650 650 CN
23A	City Council - ITEF CD7-FY24	1,150
_0, (0.1, 000.10.11.11.11.11.11.11.11.11.11.11.11.	1,150 CT
23B	City Council - ITEF CD7-FY23	510
		510 CT
23C	City Council - ITEF CD7-FY22	230
		230 CT
23D	City Council - ITEF CD7-FY21	255 255 CT
		255 CT
23E	City Council - ITEF CD7-FY20	471 471 CT
		98.0.00
23F	City Council - ITEF CD7-FY19	236 236 CT
	0.000	
23G	City Council - ITEF CD7-FY16	3 3 CT
23H	City Council - ITEF CD7-FY15	4
23H	City Council - 11EF CD7-F119	4 4CT
231	City Council - ITEF CD7-FY14	79
-1550	•	79 CT
23J	City Council - ITEF CD7-FY13	3
		3 CT

		2025	
		\$x000	
23K	City Council - ITEF CD7-FY12	2	
ZOIX	on, country in the control of the country in the co	2CT	
23L	City Council - ITEF CD7-FY11	15	
		15 CT	
23M	City Council - ITEF CD7-FY09	1 1 CT	
24	City Council - ITEF CD8	650	
- '	ony country in the cost	650 CN	
24A	City Council - ITEF CD8-FY24	1,150	
		1,150 CT	
24B	City Council - ITEF CD8-FY23	510	
		510 CT	
24C	City Council - ITEF CD8-FY22	255 255 CT	
		255 C1	
24D	City Council - ITEF CD8-FY21	255 255 CT	
24E	City Council - ITEF CD8-FY20	510 510 CT	
2.45	O'th Council LITES ODD 5740	207	
24F	City Council - ITEF CD8-FY19	207 207 CT	
24G	City Council - ITEF CD8-FY17	384	
		384 CT	
24H	City Council - ITEF CD8-FY16	228	
		228 CT	
241	City Council - ITEF CD8-FY15	160	
		160 CT	
24J	City Council - ITEF CD8-FY14	409 400 OT	
		409 CT	
24K	City Council - ITEF CD8-FY13	379 370 CT	
		379 CT	
24L	City Council - ITEF CD8-FY12	1	
		1 CT	
24M	City Council - ITEF CD8-FY11	40 40 CT	
		40 CT	

		2025
		\$x000
24N	City Council - ITEF CD8-FY10	17 17 CT
240	City Council - ITEF CD8-FY09	32 32 CT
24P	City Council - ITEF CD8-FY06	2 2 CT
25	City Council - ITEF CD9	650 650 CN
25A	City Council - ITEF CD9-FY24	1,150 1,150 CT
25B	City Council - ITEF CD9-FY23	510 510 CT
25C	City Council - ITEF CD9-FY22	255 255 CT
25D	City Council - ITEF CD9-FY21	255 255 CT
25E	City Council - ITEF CD9-FY20	510 510 CT
25F	City Council - ITEF CD9-FY19	329 329 CT
25G	City Council - ITEF CD9-FY18	456 456 CT
25H	City Council - ITEF CD9-FY17	410 410 CT
251	City Council - ITEF CD9-FY16	185 185 CT
25J	City Council - ITEF CD9-FY15	38 38 CT
25K	City Council - ITEF CD9-FY14	4 4 CT
25L	City Council - ITEF CD9-FY11	1 1 CT



		2025
FIR	Е	\$x000
FIRE	FACILITIES	î
26	Fire Department Interior and Exterior Renovations	5,000 5,000 CN
26A	Fire Department Interior and Exterior Renovations-FY24	6,000 6,000 CT
26B	Fire Department Interior and Exterior Renovations-FY23	2,437 2,437 CT
26C	Fire Department Interior and Exterior Renovations-FY22	945 945 CT
26D	Fire Department Interior and Exterior Renovations-FY20	215 215 CR
26E	Fire Department Interior and Exterior Renovations-FY18	1,089 1,089 CT
26F	Fire Department Interior and Exterior Renovations-FY16	8 8 CT
FIRE 1	FACILITIES	15,694 5,000 CN 215 CR 10,479 CT
TRE		15,694 5,000 CN 215 CR 10,479 CT

		2025 \$x000
FLE	ET MANAGEMENT	\$x000
CAPI:	TAL PROJECTS	
27A	Fleet Management Facilities-FY24	1,000 1,000 CT
27B	Fleet Management Facilities-FY23	957 957 CT
27C	Fleet Management Facilities-FY22	63 63 CT
27D	Fleet Management Facilities-FY18	69 69 CT
28	Fuel Tank Replacement	1,500 1,500 CN
28A	Fuel Tank Replacement-FY24	1,000 1,000 CT
28B	Fuel Tank Replacement-FY23	750 750 CT
28C	Fuel Tank Replacement-FY22	1,000 1,000 CT
28D	Fuel Tank Replacement-FY21	1,448 1,448 CT
28E	Fuel Tank Replacement-FY20	1,501 1,500 CR 1 CT
28F	Fuel Tank Replacement-FY17	24 24 CT
29	Vehicle Purchases	13,500 13,500 CN

		2025
,,		\$x000
29A	Vehicle Purchases-FY24	21,631 10,631 CR 11,000 CT
29B	Vehicle Purchases-FY23	8,289 8,289 CR
29C	Vehicle Purchases-FY20	8,652 3,652 CR 5,000 ST
29D	Vehicle Purchases-FY19	7,298 3,074 CR 2,224 FT 2,000 ST
29E	Vehicle Purchases-FY18	2,384 384 FT 2,000 TT
CAPI	TAL PROJECTS	71,066 15,000 CN 27,146 CR 17,312 CT 2,608 FT 7,000 ST 2,000 TT
FLEI	ET MANAGEMENT	71,066 15,000 CN 27,146 CR 17,312 CT 2,608 FT 7,000 ST 2,000 TT

0		2025
FRE	E LIBRARY	\$x000
LIBR	ARY FACILITIES - CAPITAL	
30	Free Library Improvements	3,000 3,000 CN
30A	Free Library Improvements-FY24	1,500 1,500 CT
30B	Free Library Improvements-FY23	10,946 9,240 CR 1,706 CT
30C	Free Library Improvements-FY22	1,000 1,000 CT
30D	Free Library Improvements-FY20	1,360 327 CR 1,033 CT
30E	Free Library Improvements-FY19	1,000 1,000 CT
30F	Free Library Improvements-FY18	823 823 CT
30G	Free Library Improvements-FY14	195 195 A
30H	Free Library Improvements-FY09	4 4 CT
LIBRARY FACILITIES - CAPITAL		19,828 195 A 3,000 CN 9,567 CR 7,066 CT
FREE LIBRARY		19,828 195 A 3,000 CN 9,567 CR 7,066 CT

		2025
HEA	ALTH	\$x000
HEAI	LTH FACILITIES	_
31A	Health Department Equipment and Improvements-FY24	9,512 9,512 CR
31B	Health Department Equipment and Improvements-FY23	15,500 10,500 CR 5,000 ST
31C	Health Department Equipment and Improvements-FY22	15,500 10,500 CR 5,000 ST
31D	Health Department Equipment and Improvements-FY21	45,500 40,500 CR 5,000 ST
31E	Health Department Equipment and Improvements-FY20	11,577 6,577 CR 5,000 ST
31F	Health Department Equipment and Improvements-FY19	20,500 15,500 CR 5,000 ST
32	Health Facility Renovations	1,710 1,710 CN
32A	Health Facility Renovations-FY24	5,000 5,000 CT
32B	Health Facility Renovations-FY23	4,000 4,000 CT
32C	Health Facility Renovations-FY22	634 634 CT
32D	Health Facility Renovations-FY20	7 7CT
HEAI	TH FACILITIES	133,940 1,710 CN 97,589 CR 9,641 CT 25,000 ST
HEA	LTH	133,940 1,710 CN 97,589 CR 9,641 CT 25,000 ST

		2025
MD	0	\$x000
CAPI	TAL PROJECTS - VARIOUS	_
33	Citywide Facilities	110,740
		110,740 CN ■
33A	Citywide Facilities-FY24	2,218
		618 CR 1,600 CT
33B	Citywide Facilities-FY23	11,505 3,486 FT
		2,900 PT
		3,119 ST
		2,000 TT ■
33C	Citywide Facilities-FY22	14,144
		344 CT
		4,400 FT 2,900 PT
		4,500 ST
		2,000 TT
33D	Citywide Facilities-FY21	13,602
		500 CT
		4,400 FT
		2,900 PT 4,500 ST
		1,302 TT
3E	Citywide Facilities-FY20	26,171
		255 CR
		5,045 CT
		6,250 FT
		2,900 PT 3,933 ST
		7,788 TT
33F	Citywide Facilities-FY19	13,300
	·	5,900 FT
		2,900 PT
		4,500 ST

		2025
		\$x000
33G	Citywide Facilities-FY18	14,012
		4,800 FT
		3,250 PT
		5,962 ST
33H	Citywide Facilities-FY17	1,050
		250 PT
		800 ST
331	Citywide Facilities-FY15	7,500
		4,000 PT
		3,500 ST
33J	Citywide Facilities-FY14	2,501
		2,501 PT
33K	Citywide Facilities-FY11	12
		12 CT
CAPI	TAL PROJECTS - VARIOUS	216,755
		110,740 CN
		873 CR
		7,501 CT
		29,236 FT 24,501 PT
		30,814 ST
		13,090 TT
		10,000 11
MDC)	216,755
		110,740 CN
		873 CR
		7,501 CT
		29,236 FT
		24,501 PT
		30,814 ST
		13,090 TT

		2025 \$x000
OFF	FICE OF HOMELESS SERVICES	
FAMI	ILY CARE FACILITIES - CAPITAL	ſ
34	OHS Facility Renovations	2,000 2,000 CN
34A	OSH Facility Renovations-FY24	2,500 2,500 CT
34B	OSH Facility Renovations-FY23	3,144 2,000 CR 1,144 CT
34C	OSH Facility Renovations-FY22	8 8 CT
34D	OSH Facility Renovations-FY21	29 29 CT
34E	OSH Facility Renovations-FY20	400 400 CR
FAMI	ILY CARE FACILITIES - CAPITAL	8,081 2,000 CN 2,400 CR 3,681 CT
OFF	ICE OF HOMELESS SERVICES	8,081 2,000 CN 2,400 CR 3,681 CT

		2025
OFF	TICE OF SUSTAINABILITY	\$x000
OFFI	CE OF SUSTAINABILITY	ľ
35	Energy and Sustainability Improvements for Municipal Buildings	1,750 1,500 CN 250 CR
35A	Energy and Sustainability Improvements-FY24	1,700 250 CR 1,450 CT
35B	Energy and Sustainability Improvements-FY23	438 250 CR 188 CT
35C	Energy and Sustainability Improvements-FY22	193 190 CR 3 CT
35D	Energy and Sustainability Improvements-FY21	114 114 CR
35E	Energy and Sustainability Improvements-FY20	218 218 CR
35F	Sustainability and Energy Improvements-FY18	1 1 CT
OFFI	CE OF SUSTAINABILITY	4,414 1,500 CN 1,272 CR 1,642 CT
OFF	ICE OF SUSTAINABILITY	4,414 1,500 CN 1,272 CR 1,642 CT

		2025
OIT		\$x000
CAPI	TAL PROJECTS	
36	Citywide Technology Improvements & Enhancements	10,696 10,696 CN
36A	Citywide Technology Improvements & Enhancements-FY24	17,570 17,570 CT
36B	Citywide Technology Improvements & Enhancements-FY23	19,523 2,000 CR 17,523 CT
36C	Citywide Technology Improvements & Enhancements-FY22	8,626 8,626 CT
36D	Citywide Technology Improvements & Enhancements-FY21	3,131 3,131 CT
36E	Citywide Technology Improvements & Enhancements-FY20	8,522 8,522 CT
36F	Citywide Technology Improvements & Enhancements-FY19	7,196 7,196 CT
36G	Citywide Technology Improvements & Enhancements-FY18	3,017 3,017 CT
36H	Citywide Technology Improvements & Enhancements-FY17	2,711 2,711 CT
361	Citywide Technology Improvements & Enhancements-FY16	1,000 1,000 CT
CAPI	TAL PROJECTS	81,992 10,696 CN 2,000 CR 69,296 CT
OIT		81,992 10,696 CN 2,000 CR 69,296 CT

		2025
PAR	KS AND RECREATION	\$x000
PARK	S AND RECREATION	1
37	Buildings, Courts, Play Areas, Athletic Fields	4,250 4,250 CN
37A	Buildings, Courts, Play Areas, Athletic Fields-FY24	19,500 2,500 CR 17,000 CT
37B	Buildings, Courts, Play Areas, Athletic Fields-FY23	10,333 7,228 CR 3,105 CT
37C	Buildings, Courts, Play Areas, Athletic Fields-FY22	3,887 3,887 CT
37D	Buildings, Courts, Play Areas, Athletic Fields-FY21	12,592 12,592 CR
37E	Buildings, Courts, Play Areas, Athletic Fields-FY19	369 369 CR
37F	Buildings, Courts, Play Areas, Athletic Fields-FY17	160 160 CT
37G	Buildings, Courts, Play Areas, Athletic Fields-FY16	141 141 CT
37H	Buildings, Courts, Play Areas, Athletic Fields-FY15	1 1 CT
38	Rebuilding Community Infrastructure	7,000 7,000 CN
38A	Rebuilding Community Infrastructure-FY24	7,008 7,008 CT
38B	Rebuilding Community Infrastructure-FY23	7,000 7,000 CT

		2025
		\$x000
38C	Rebuilding Community Infrastructure-FY20	7,000
		7,000 CT
38D	Rebuilding Community Infrastructure-FY19	7,000
		7,000 CT
38E	Rebuilding Community Infrastructure-FY18	3,028
		3,028 CT
39	Neighborhood Parks and Facilities	3,900
		900 CN
		1,000 PB 2,000 SB
	Neighborhood Dedo 5VO	18 ACADO CONTRACTOR ACTION CONTRACTOR
39A	Neighborhood Parks-FY24	32,900
		10,000 CR
		10,900 CT
		10,000 PT
		2,000 ST
39B	Neighborhood Parks-FY23	12,142
		10,642 CT
		1,000 PT
		500 ST
39C	Neighborhood Parks-FY22	2,007
		507 CT
		1,000 PT
		500 ST
39D	Neighborhood Parks-FY21	1,750
		250 CT
		1,000 PT
		500 ST
39E	Neighborhood Parks-FY20	3,120
		2,000 CR
		314 CT
		806 PT
39F	Neighborhood Parks-FY19	1,500
	The second secon	1,500 PT
39G	Neighborhood Parks-FY18	1,500
OCCUPANT.		1,500 PT
		\$19.65 p. 0.00

		2025
		\$x000
39H	Neighborhood Parks-FY17	2,500 2,500 PT
40	Natural Lands / Large Manicured Parks/Buildings	6,550 4,350 CN 1,000 FB 200 PB 1,000 SB
40A	Natural Lands/Large Manicured Parks-FY24	7,785 3,585 CT 2,000 FT 200 PT 2,000 ST
40B	Natural Lands/Large Manicured Parks-FY23	7,310 1,000 CR 2,110 CT 2,000 FT 200 PT 2,000 ST
40C	Natural Lands/Large Manicured Parks-FY22	4,618 418 CT 3,000 FT 200 PT 1,000 ST
40D	Natural Lands/Large Manicured Parks-FY21	1,200 1,000 FT 200 PT
40E	Natural Lands/Large Manicured Parks-FY20	5,451 146 CR 607 CT 3,000 FT 322 PT 1,376 ST
40F	Natural Lands/Large Manicured Parks-FY19	6,991 2,150 CR 31 CT 3,000 FT 395 PT 1,415 ST

		2025
		\$x000
40G	Natural Lands/Large Manicured Parks-FY18	2,429 29 CT 1,000 FT 1,400 PT
40H	Natural Lands/Large Manicured Parks-FY16	2,468 24 CT 1,000 FT 581 PT 863 ST
401	Natural Lands/Large Manicured Parks-FY15	282 32 CT 100 PT 150 ST
41	Parks and Recreation Projects	25,000 1,000 CN 11,000 FB 1,000 PB 12,000 SB
41A	Parks and Recreation Projects-FY24	8,945 3,445 CT 2,000 FT 1,000 PT 2,500 ST

		2025 \$x000
440	Parks and Recreation Projects-FY23	10,974
41B	raiks and Recleation Flojects-F125	4,974 CT
		2,000 FT 1,500 PT
		•
		2,500 ST
11C	Parks and Recreation Projects-FY22	4,481
		500 CT
		1,000 FT
		1,000 PT
		1,981 ST
41D	Parks and Recreation Projects-FY21	3,500
		1,000 FT
		500 PT
		2,000 ST
11E	Parks and Recreation Projects-FY20	7,420
6 3/0		500 CT
		1,000 FT
		2,000 PT
		3,920 ST
11F	Parks and Recreation Projects-FY19	5,893
	·	181 CT
		1,000 FT
		2,500 PT
		2,212 ST
41G	Parks and Recreation Projects-FY18	4,600
		3,500 FT
		1,000 PT
		100 ST
11H	Parks and Recreation Projects-FY16	4,222
		2,187 FT
		1,000 PT
		1,035 ST
11	Parks and Recreation Projects-FY15	1,316
T 11	. and and reordation regions refer	500 PT
		816 ST
42	Improvements to Existing Recreation Facilities-CD1	950
74	Improvements to Existing Redication Launties-CD1	950 CN
	9 9 9 9 9 9 9 9 9 9 9 9 9 9 9 9 9 9 9 9	
12A	Improvements to Existing Recreation Facilities-CD1-FY24	1,450

		2025
,		\$x000
42B	Improvements to Existing Recreation Facilities-CD1-FY23	908 908 CT
42C	Improvements to Existing Recreation Facilities-CD1-FY22	155 155 CT
42D	Improvements to Existing Recreation Facilities-CD1-FY20	165 165 CT
42E	Improvements to Existing Recreation Facilities-CD1-FY19	40 40 CT
42F	Improvements to Existing Recreation Facilities-CD1-FY18	239 239 CT
42G	Improvements to Existing Recreation Facilities-CD1-FY17	96 96 CT
42H	Improvements to Existing Recreation Facilities-CD1-FY16	31 31 CT
421	Improvements to Existing Recreation Facilities-CD1-FY13	1 1 CT
42J	Improvements to Existing Recreation Facilities-CD1-FY12	91 91 CT
42K	Improvements to Existing Recreation Facilities-CD1-FY11	64 64 CT
43	Improvements to Existing Recreation Facilities-CD10	950 950 CN
43A	Improvements to Existing Recreation Facilities-CD10-FY24	1,450 1,450 CT
43B	Improvements to Existing Recreation Facilities-CD10-FY23	409 409 CT
43C	Improvements to Existing Recreation Facilities-CD10-FY22	1 1 CT
43D	Improvements to Existing Recreation Facilities-CD10-FY20	72 39 CR 33 CT
43E	Improvements to Existing Recreation Facilities-CD10-FY19	57 57 CT
43F	Improvements to Existing Recreation Facilities-CD10-FY18	47 47 CT

		2025
		\$x000
3G	Improvements to Existing Recreation Facilities-CD10-FY17	_ 85
.00	,	85 CT
3H	Improvements to Existing Recreation Facilities-CD10-FY16	23
		23 CT I
131	Improvements to Existing Recreation Facilities-CD10-FY15	153
		153 CT
13J	Improvements to Existing Recreation Facilities-CD10-FY14	31
		31 CT
13K	Improvements to Existing Recreation Facilities-CD10-FY13	213 213 CT
		213 CT
13L	Improvements to Existing Recreation Facilities-CD10-FY12	22
		22 CT
13M	Improvements to Existing Recreation Facilities-CD10-FY11	531
		531 CT
13N	Improvements to Existing Recreation Facilities-CD10-FY10	38
		38 CT
130	Improvements to Existing Recreation Facilities-CD10-FY09	1
		1 CT
13P	Improvements to Existing Recreation Facilities-CD10-FY04	78 70 OT
		78 CT I
14	Improvements to Existing Recreation Facilities-CD2	950
		950 CN
14A	Improvements to Existing Recreation Facilities-CD2-FY24	1,450 1,450 CT
		1,430 C1
14B	Improvements to Existing Recreation Facilities-CD2-FY23	55 55 CT
		<u> </u>
I4C	Improvements to Existing Recreation Facilities-CD2-FY22	127 127 CT
		127 CT
4D	Improvements to Existing Recreation Facilities-CD2-FY21	84 84 CT
		84 CT
14E	Improvements to Existing Recreation Facilities-CD2-FY20	100
		100 CT
4F	Improvements to Existing Recreation Facilities-CD2-FY19	184
		184 CT

		2025	
		\$x000	
4G	Improvements to Existing Recreation Facilities-CD2-FY18	9	
70	,	9 CT	
4H	Improvements to Existing Recreation Facilities-CD2-FY17	282	
		282 CT	
141	Improvements to Existing Recreation Facilities-CD2-FY16	41	
		41 CT	
14J	Improvements to Existing Recreation Facilities-CD2-FY15	48	
		48 CT	
14K	Improvements to Existing Recreation Facilities-CD2-FY14	104	
		104 CT	
14L	Improvements to Existing Recreation Facilities-CD2-FY13	250	
		250 CT	
4M	Improvements to Existing Recreation Facilities-CD2-FY12	82	
		82 CT	
14N	Improvements to Existing Recreation Facilities-CD2-FY11	36	
		36 CT ■	
140	Improvements to Existing Recreation Facilities-CD2-FY10	40	
		40 CT	
14P	Improvements to Existing Recreation Facilities-CD2-FY09	124	
		124 CT	
14Q	Improvements to Existing Recreation Facilities-CD2-FY08	38	
		38 CT	
14R	Improvements to Existing Recreation Facilities-CD2-FY07	1	
		1 CT	
4 S	Improvements to Existing Recreation Facilities-CD2-FY06	14	
		14 CT	
I4T	Improvements to Existing Recreation Facilities-CD2-FY05	13	
		13 CT	
14U	Improvements to Existing Recreation Facilities-CD2-FY02	8	
		8 CT ■	
14V	Improvements to Existing Recreation Facilities-CD2-FY01	81	
		81 CT	
15	Improvements to Existing Recreation Facilities-CD3	950	
		950 CN	

27		2025	
		\$x000	
45A	Improvements to Existing Recreation Facilities-CD3-FY24	1,450 1,450 CT	
45B	Improvements to Existing Recreation Facilities-CD3-FY23	644 644 CT	
45C	Improvements to Existing Recreation Facilities-CD3-FY22	167 167 CT	
45D	Improvements to Existing Recreation Facilities-CD3-FY21	7 7 CT	
45E	Improvements to Existing Recreation Facilities-CD3-FY20	527 527 CT	
45F	Improvements to Existing Recreation Facilities-CD3-FY19	60 60 CT	
45G	Improvements to Existing Recreation Facilities-CD3-FY18	2 2CT	
45H	Improvements to Existing Recreation Facilities-CD3-FY17	73 73 CT	
451	Improvements to Existing Recreation Facilities-CD3-FY16	56 56 CT	
45J	Improvements to Existing Recreation Facilities-CD3-FY15	85 85 CT	
45K	Improvements to Existing Recreation Facilities-CD3-FY14	13 13 CT	
45L	Improvements to Existing Recreation Facilities-CD3-FY13	56 56 CT	
45M	Improvements to Existing Recreation Facilities-CD3-FY10	44 44 CT	
45N	Improvements to Existing Recreation Facilities-CD3-FY09	37 37 CT	
450	Improvements to Existing Recreation Facilities-CD3-FY06	10 10 CT	
45P	Improvements to Existing Recreation Facilities-CD3-FY04	18 18 CT	
46	Improvements to Existing Recreation Facilities-CD4	950 950 CN	

		2025
		\$x000
46A	Improvements to Existing Recreation Facilities-CD4-FY24	1,450 1,450 CT
46B	Improvements to Existing Recreation Facilities-CD4-FY23	362 362 CT
46C	Improvements to Existing Recreation Facilities-CD4-FY22	395 395 CT
46D	Improvements to Existing Recreation Facilities-CD4-FY21	42 42 CT
46E	Improvements to Existing Recreation Facilities-CD4-FY20	101 101 CT
46F	Improvements to Existing Recreation Facilities-CD4-FY19	104 104 CT
46G	Improvements to Existing Recreation Facilities-CD4-FY18	120 120 CT
46H	Improvements to Existing Recreation Facilities-CD4-FY17	58 58 CT
461	Improvements to Existing Recreation Facilities-CD4-FY16	58 58 CT
46J	Improvements to Existing Recreation Facilities-CD4-FY15	65 65 CT
46K	Improvements to Existing Recreation Facilities-CD4-FY14	206 206 CT
46L	Improvements to Existing Recreation Facilities-CD4-FY13	106 106 CT
46M	Improvements to Existing Recreation Facilities-CD4-FY12	5 5 CT
46N	Improvements to Existing Recreation Facilities-CD4-FY11	79 79 CT
460	Improvements to Existing Recreation Facilities-CD4-FY10	50 50 CT
46P	Improvements to Existing Recreation Facilities-CD4-FY09	2 2 CT
47	Improvements to Existing Recreation Facilities-CD5	950 950 CN

		2025
		\$x000
47A	Improvements to Existing Recreation Facilities-CD5-FY24	1,525 1,525 CT
47B	Improvements to Existing Recreation Facilities-CD5-FY23	4 4 CT
47C	Improvements to Existing Recreation Facilities-CD5-FY22	41 41 CT
47D	Improvements to Existing Recreation Facilities-CD5-FY21	76 76 CT
47E	Improvements to Existing Recreation Facilities-CD5-FY20	389 389 CT
47F	Improvements to Existing Recreation Facilities-CD5-FY19	42 42 CT
47G	Improvements to Existing Recreation Facilities-CD5-FY18	91 91 CT
47H	Improvements to Existing Recreation Facilities-CD5-FY17	53 53 CT
471	Improvements to Existing Recreation Facilities-CD5-FY16	311 311 CT
47J	Improvements to Existing Recreation Facilities-CD5-FY15	49 49 CT
47K	Improvements to Existing Recreation Facilities-CD5-FY14	26 26 CT
47L	Improvements to Existing Recreation Facilities-CD5-FY13	2 2CT
47M	Improvements to Existing Recreation Facilities-CD5-FY12	354 354 CT
47N	Improvements to Existing Recreation Facilities-CD5-FY11	87 87 CT
470	Improvements to Existing Recreation Facilities-CD5-FY10	168 168 CT
47P	Improvements to Existing Recreation Facilities-CD5-FY09	61 61 CT
47Q	Improvements to Existing Recreation Facilities-CD5-FY08	3 3 CT
47R	Improvements to Existing Recreation Facilities-CD5-FY07	126 126 CT

		2025 \$x000
		\$2000
17S	Improvements to Existing Recreation Facilities-CD5-FY06	1 1 CT
7T	Improvements to Existing Recreation Facilities-CD5-FY02	4 4 CT
7U	Improvements to Existing Recreation Facilities-CD5-FY01	32 32 CT
8	Improvements to Existing Recreation Facilities-CD6	950 950 CN
I8A	Improvements to Existing Recreation Facilities-CD6-FY24	1,450 1,450 CT
18B	Improvements to Existing Recreation Facilities-CD6-FY23	465 465 CT
8C	Improvements to Existing Recreation Facilities-CD6-FY22	264 264 CT
8D	Improvements to Existing Recreation Facilities-CD6-FY20	312 312 CT
I8E	Improvements to Existing Recreation Facilities-CD6-FY19	39 39 CT
l8F	Improvements to Existing Recreation Facilities-CD6-FY18	67 67 CT
18G	Improvements to Existing Recreation Facilities-CD6-FY17	15 15 CT
8H	Improvements to Existing Recreation Facilities-CD6-FY16	181 181 CT
81	Improvements to Existing Recreation Facilities-CD6-FY15	190 190 CT
.8J	Improvements to Existing Recreation Facilities-CD6-FY13	80 80 CT
8K	Improvements to Existing Recreation Facilities-CD6-FY12	494 494 CT
8L	Improvements to Existing Recreation Facilities-CD6-FY11	36 36 CT
I8M	Improvements to Existing Recreation Facilities-CD6-FY07	1 1 CT

		2025
		\$x000
49	Improvements to Existing Recreation Facilities-CD7	950 950 CN
49A	Improvements to Existing Recreation Facilities-CD7-FY24	1,450 1,450 CT
49B	Improvements to Existing Recreation Facilities-CD7-FY23	540 540 CT
49C	Improvements to Existing Recreation Facilities-CD7-FY22	395 395 CT
49D	Improvements to Existing Recreation Facilities-CD7-FY21	66 66 CT
49E	Improvements to Existing Recreation Facilities-CD7-FY20	29 29 CT
49F	Improvements to Existing Recreation Facilities-CD7-FY05	33 33 CT
49G	Improvements to Existing Recreation Facilities-CD7-FY18	3 3 CT
49H	Improvements to Existing Recreation Facilities-CD7-FY17	330 330 CT
491	Improvements to Existing Recreation Facilities-CD7-FY15	11 11 CT
49J	Improvements to Existing Recreation Facilities-CD7-FY14	31 31 CT
49K	Improvements to Existing Recreation Facilities-CD7-FY13	30 30 CT
49L	Improvements to Existing Recreation Facilities-CD7-FY12	16 16 CT
49M	Improvements to Existing Recreation Facilities-CD7-FY11	104 104 CT
49N	Improvements to Existing Recreation Facilities-CD7-FY10	11 11 CT
490	Improvements to Existing Recreation Facilities-CD7-FY09	30 30 CT
49P	Improvements to Existing Recreation Facilities-CD7-FY08	49 49 CT

		2025
		\$x000
.9Q	Improvements to Existing Recreation Facilities-CD7-FY06	27
	·	27 CT
50	Improvements to Existing Recreation Facilities-CD8	950
		950 CN
60A	Improvements to Existing Recreation Facilities-CD8-FY24	1,450
		1,450 CT I
60B	Improvements to Existing Recreation Facilities-CD8-FY23	716
		716 CT
50C	Improvements to Existing Recreation Facilities-CD8-FY22	395
		395 CT
50D	Improvements to Existing Recreation Facilities-CD8-FY21	395
		395 CT
50E	Improvements to Existing Recreation Facilities-CD8-FY20	479
		479 CT
50F	Improvements to Existing Recreation Facilities-CD8-FY19	41
		41 CT
50G	Improvements to Existing Recreation Facilities-CD8-FY18	563
		563 CT
50H	Improvements to Existing Recreation Facilities-CD8-FY17	458
		458 CT
501	Improvements to Existing Recreation Facilities-CD8-FY16	20
		20 CT
50J	Improvements to Existing Recreation Facilities-CD8-FY15	50
		50 CT
50K	Improvements to Existing Recreation Facilities-CD8-FY14	21
		21 CT
50L	Improvements to Existing Recreation Facilities-CD8-FY13	15
		15 CT
MO	Improvements to Existing Recreation Facilities-CD8-FY11	34
		34 CT
ON	Improvements to Existing Recreation Facilities-CD8-FY09	29
		29 CT
600	Improvements to Existing Recreation Facilities-CD8-FY08	363
		363 CT

		2025 \$x000
		\$x000
50P	Improvements to Existing Recreation Facilities-CD8-FY07	1
		1 CT
50Q	Improvements to Existing Recreation Facilities-CD8-FY05	68
		68 CT
0R	Improvements to Existing Recreation Facilities-CD8-FY04	20
		20 CT
i0S	Improvements to Existing Recreation Facilities-CD8-FY03	1
		1 CT
ОТ	Improvements to Existing Recreation Facilities-CD8-FY02	25
		25 CT
50U	Improvements to Existing Recreation Facilities-CD8-FY01	6
		6 CT
51	Improvements to Existing Recreation Facilities-CD9	950
		950 CN
1A	Improvements to Existing Recreation Facilities-CD9-FY24	1,450
		1,450 CT
51B	Improvements to Existing Recreation Facilities-CD9-FY23	790
		790 CT I
51C	Improvements to Existing Recreation Facilities-CD9-FY22	346
		346 CT
1D	Improvements to Existing Recreation Facilities-CD9-FY21	395
		395 CT I
51E	Improvements to Existing Recreation Facilities-CD9-FY20	519
		519 CT
i1F	Improvements to Existing Recreation Facilities-CD9-FY19	790
		790 CT I
1G	Improvements to Existing Recreation Facilities-CD9-FY18	431
		431 CT
1H	Improvements to Existing Recreation Facilities-CD9-FY17	266
		266 CT
511	Improvements to Existing Recreation Facilities-CD9-FY16	1
		1 CT
1J	Improvements to Existing Recreation Facilities-CD9-FY15	60
		60 CT

		2025
		\$x000
1K	Improvements to Existing Recreation Facilities-CD9-FY14	78
		78 CT
51L	Improvements to Existing Recreation Facilities-CD9-FY13	88
		88 CT ■
51M	Improvements to Existing Recreation Facilities-CD9-FY11	48
		48 CT
51N	Improvements to Existing Recreation Facilities-CD9-FY10	43
		43 CT
10	Improvements to Existing Recreation Facilities-CD9-FY05	46
		46 CT
51P	Improvements to Existing Recreation Facilities-CD9-FY04	13
		13 CT
52	Cultural Facilities Improvements	500
		500 CN
52A	Cultural Facilities Improvements-FY24	1,000
		1,000 CT
52B	Cultural Facilities Improvements-FY23	600
		600 CT
52C	Cultural Facilities Improvements-FY18	3,079
		79 CT 3,000 PT
10000	0.15 (11) 1.5744	
52D	Cultural Facilities Improvements-FY14	3,200 3,200 PT
	0.11.15.17.1	
52E	Cultural Facilities Improvements-FY13	9,416 16 CT
		9,400 PT
3A	Building Improvements-FY14	192
		91 CT
		101 PT
3B	Building Improvements-FY13	1,944
		44 CT 1,700 PT
		200 ST
3C	Building Improvements-FY12	2
.50		2CT

		2025
	1	\$x000
54A	Parkland - Site Improvements-FY14	2,920
		58 CT
		2,422 PT
		440 ST
54B	Parkland - Site Improvements-FY13	333
040	Tantalia Cite improvemente i i i e	3 CT
		165 PT
		165 ST
54C	Parkland - Site Improvements-FY11	500
	Ī	500 ST
54D	Parkland - Site Improvements-FY10	7,036
	45 STREAMS AND	1,786 FT
		3,800 PT
		1,450 ST
54E	Parkland - Site Improvements-FY09	4,486
		30 CT
		375 FT
		3,196 ST
	Ī	885 TT
54F	Parkland - Site Improvements-FY08	15
		15 ST
55A	Roadways, Footways, and Parking-FY14	1,202
		2 CT
	•	1,200 ST
55B	Roadways, Footways, and Parking-FY13	919
		1 CT
		400 PT
		518 ST
55C	Roadways, Footways, and Parking-FY11	1,700
		1,000 FT
	1	700 ST
56A	Improvements to Existing Recreation Facilities - Infrastructure-FY13	15
	ī	15 CT
57A	Grant Funded Recreation Improvements-FY14	266
		266 ST

		2025
		\$x000
57B	Grant Funded Recreation Improvements-FY13	901
		901 ST I
57C	Grant Funded Recreation Improvements-FY12	529
		529 ST
57D	Grant Funded Recreation Improvements-FY11	2,331
		1,100 PT
		1,231 ST
PARK	S AND RECREATION	361,391
		27,500 CN
		38,024 CR
		133,063 CT 12,000 FB
		32,848 FT
		2,200 PB
		59,192 PT
		15,000 SB
		40,679 ST
		885 TT
PAR	KS AND RECREATION	361,391
		27,500 CN
		38,024 CR
		133,063 CT
		12,000 FB
		32,848 FT
		2,200 PB
		59,192 PT
		15,000 SB
		40,679 ST
		885 TT

		2025
POI	ICE	- \$x000
POLI	CE FACILITIES	T
58	Police Facilities - Renovations	47,500 2,500 CN 45,000 CR
58A	Police Facilities - Renovations-FY24	55,457 45,000 CR 10,457 CT
58B	Police Facilities - Renovations-FY23	8,195 8,195 CT
58C	Police Facilities - Renovations-FY22	1 1 CT
58D	Police Facilities - Renovations-FY21	17,263 17,263 CT
58E	Police Facilities - Renovations-FY20	5,619 446 CR 173 CT 5,000 TT
58F	Police Facilities - Renovations-FY19	10 10 CT
58G	Police Facilities - Renovations-FY17	5 5 CT
58H	Police Facilities - Renovations-FY16	15 15 CT
581	Police Facilities - Renovations-FY08	362 361 A 1 CT
POLI	CE FACILITIES	134,427 361 A 2,500 CN 90,446 CR 36,120 CT 5,000 TT
POL	ICE	134,427 361 A 2,500 CN 90,446 CR 36,120 CT 5,000 TT

ï		2025
PRI	SONS	- \$x000
CORF	RECTIONAL INSTITUTIONS - CAPITAL	ľ
59	Prison System - Renovations	9,864 9,864 CN
59A	Prison System - Renovations-FY24	8,278 8,278 CT
59B	Prison System - Renovations-FY23	2,012 2,012 CT
59C	Prison System - Renovations-FY22	396 396 CT
59D	Prison System - Renovations-FY20	8,102 8,102 CR
59E	Prison System - Renovations-FY17	108 108 CT
59F	Prison System - Renovations-FY16	3,719 19 CT 3,700 TT
CORE	RECTIONAL INSTITUTIONS - CAPITAL	32,479 9,864 CN 8,102 CR 10,813 CT 3,700 TT
PRIS	ONS	32,479 9,864 CN 8,102 CR 10,813 CT 3,700 TT

<u>, </u>		2025 \$x000
PUB	ELIC PROPERTY	ÇX000
BUIL.	DINGS AND FACILITIES - OTHER	
60	Citywide Asbestos Abatement & Environmental Remediation	250 250 CN
60A	Citywide Asbestos Abatement & Environmental Remediation-FY24	270 270 CT
60B	Citywide Asbestos Abatement & Environmental Remediation-FY23	488 488 CT
60C	Citywide Asbestos Abatement & Environmental Remediation-FY22	478 478 CT
60D	Citywide Asbestos Abatement & Environmental Remediation-FY21	281 281 CT
60E	Citywide Asbestos Abatement & Environmental Remediation-FY20	24 24 CT
61	Improvements to Municipal Facilities	13,775 13,275 CN 500 CR
61A	Improvements to Municipal Facilities-FY24	5,526 371 CR 5,155 CT
61B	Improvements to Municipal Facilities-FY23	7,231 5,387 CR 644 CT 100 FT 1,100 PT
61C	Improvements to Municipal Facilities-FY22	8,340 5,498 CR 1,642 CT 100 FT 1,100 PT

-		2025 \$x000
61D	Improvements to Municipal Facilities-FY21	1,753 500 CR 53 CT 100 FT 1,100 PT
61E	Improvements to Municipal Facilities-FY20	14,690 5,846 CR 144 CT 100 FT 1,100 PT 7,500 TT
61F	Improvements to Municipal Facilities-FY19	3,122 1,422 CR 600 FT 1,100 PT
61G	Improvements to Municipal Facilities-FY18	795 50 FT 745 PT
61H	Improvements to Municipal Facilities-FY17	7 7 CT
BUIL	DINGS AND FACILITIES - OTHER	57,030 13,525 CN 19,524 CR 9,186 CT 1,050 FT 6,245 PT 7,500 TT
PUBI	LIC PROPERTY	57,030 13,525 CN 19,524 CR 9,186 CT 1,050 FT 6,245 PT 7,500 TT

	2025
RECORDS	\$x000
CAPITAL PROJECTS	_
62A Records Improvements-FY20	252 248 CR 4 CT
62B Records Improvements-FY18	93 93 CT
62C Records Improvements-FY15	29 29 CT
CAPITAL PROJECTS	374 248 CR 126 CT
RECORDS	374 248 CR 126 CT

<u> </u>		2025
STR	EETS	\$x000
BRID	GES	•
63	Bridge Reconstruction & Improvements	71,700 2,000 CN 9,100 CR 48,000 FB 12,100 SB 500 TB
63A	Bridge Reconstruction & Improvements-FY24	51,000 3,700 CT 36,800 FT 10,000 ST 500 TT
33B	Bridge Reconstruction & Improvements-FY23	13,600 500 CT 8,000 FT 500 PT 4,600 ST
53C	Bridge Reconstruction & Improvements-FY22	13,600 500 CT 8,000 FT 500 PT 4,600 ST
63D	Bridge Reconstruction & Improvements-FY21	31,600 1,400 CT 22,400 FT 7,300 ST 500 TT
63E	Bridge Reconstruction & Improvements-FY20	124,490 2,461 CT 77,772 FT 3,260 PT 40,997 ST

	\$x000
63F Bridge Reconstruction & Improvements-FY19	19,836
	314 CT
	19,200 FT
	322 ST
63G Bridge Reconstruction & Improvements-FY18	17,357
	14,560 FT
	2,797 ST
63H Bridge Reconstruction & Improvements-FY17	482 482 CT
BRIDGES	343,665 2,000 CN
	9,100 CR
	9,357 CT
	48,000 FB
	186,732 FT
	4,260 PT
	12,100 SB
	70,616 ST
	500 TB
GRADING & PAVING	1,000 TT
64 Reconstruction/Resurfacing of Streets	30,500
	30,500 CN
Reconstruction/Resurfacing of Streets-FY24	110,500
	80,000 CR
	30,500 CT
64B Reconstruction/Resurfacing of Streets-FY23	32,196
	27,946 CT
	1,000 FT
	2,250 PT
	1,000 ST
64C Reconstruction/Resurfacing of Streets-FY22	83,798
	79,348 CT
	1,000 FT
	2,250 PT
	1,200 ST
64D Reconstruction/Resurfacing of Streets-FY21	16,200
	14,000 CR
	1,000 FT
	1,200 ST
64E Reconstruction/Resurfacing of Streets-FY20	1,500
	1,500 CR
Reconstruction/Resurfacing of Streets-FY19	1,000


		2025
		\$x000
		1,000 TT
64G	Reconstruction/Resurfacing of Streets-FY14	1 1 A
65	Highways Citywide	1,500 500 CN 500 CR 500 FB
65A	Highways Citywide-FY24	500 500 CT
65B	Highways Citywide-FY23	500 500 CT
65C	Highways Citywide-FY22	1,000 1,000 CT
65D	Highways Citywide-FY21	150 150 CT
65E	Highways Citywide-FY20	1,000 1,000 CT
65F	Rehabilitation of Stairways in Manayunk and Citywide-FY16	171 171 CT
GRAL	DING & PAVING	280,516 1 A 31,000 CN 96,000 CR 141,115 CT 500 FB 3,000 FT 4,500 PT 3,400 ST 1,000 TT
IMPR	OVEMENTS TO CITY HIGHWAYS	r
66	Federal Aid Highway Program	86,000 2,000 CN 14,500 CR 50,000 FB 2,000 PB 17,000 SB 500 TB

		2025 \$x000
66A	Federal Aid Highway Program-FY24	51,100
		3,700 CT
		38,400 FT
		500 PT
		8,000 ST
		500 TT
66B	Federal Aid Highway Program-FY23	41,300
		6,500 CT
		30,800 FT
		500 PT
		3,000 ST
		500 TT
36C	Federal Aid Highway Program-FY22	50,435
,,,,	,,,,,,,,	4,435 CT
		40,000 FT
		40,000 PT
		5,000 ST
		500 TT
66D	Federal Aid Highway Program-FY21	59,091
		2,139 CT
		49,452 FT
		500 PT
		6,500 ST
		500 TT
36E	Federal Aid Highway Program-FY20	55,790
		13 CT
		47,157 FT
		2 PT
		8,618 ST
6F	Federal Aid Highway Program-FY19	10,723
	<u> </u>	1,016 CT
		9,707 FT
66G	Federal Aid Highway Program-FY18	64
		32 CT
		32 FT
6H	Federal Aid Highway Program-FY17	13,989
חטכ	Cucial/liu i ligilway Flografiri Tili	
		1 CT
		12,988 FT
		1,000 PT
861	Federal Aid Highway Program-FY16	209
		209 CT

		2025
		\$x000
MPR	OVEMENTS TO CITY HIGHWAYS	368,701 2,000 CN 14,500 CR 18,045 CT
		50,000 FB 228,536 FT 2,000 PB 3,002 PT 17,000 SB 31,118 ST 500 TB
SANI:	TATION	2,000 TT
3 7	Modernization of Sanitation Facilities	7,140 7,140 CN
67A	Modernization of Sanitation Facilities-FY24	5,253 5,253 CT
57B	Modernization of Sanitation Facilities-FY23	1,100 1,100 CT
37C	Modernization of Sanitation Facilities-FY22	200 200 CT
67D	Modernization of Sanitation Facilities-FY21	48 48 CT
67E	Modernization of Sanitation Facilities-FY18	7 7 CT
SANI	TATION	13,748 7,140 CN 6,608 CT
STRE	ET LIGHTING	1
68	Street Lighting Improvements	700 450 CN 250 PB
68A	Street Lighting Improvements-FY24	700 700 CT
68B	Street Lighting Improvements-FY23	1,600 500 CT 1,100 PT

0		2025
·		\$x000
68C	Street Lighting Improvements-FY22	939
		439 CT
		500 PT
68D	Street Lighting Improvements-FY21	500
		500 PT
STRE	ET LIGHTING	4,439
		450 CN 1,639 CT
		250 PB
		2,100 PT
STRE	ETS DEPARTMENT FACILITIES	_
69	Streets Department Facilities	300
	particular designation and a first consideration of the second se	300 CN
69A	Streets Department Facilities-FY24	750
		750 CT I
69B	Streets Department Facilities-FY23	1,200
		1,200 CT
69C	Streets Department Facilities-FY22	100
		100 CT
69D	Streets Department Facilities-FY20	1,161
		350 CR 811 CT
	Charle Danielous Facilities FV40	1450
69E	Streets Department Facilities-FY19	4,156 156 CT
		4,000 PT
CTDE	ETS DEPARTMENT FACILITIES	7,667
OINL	LIS DELAKIMENT FACILITIES	300 CN
		350 CR
		3,017 CT
		4,000 PT
TRAF	FFIC ENGINEERING IMPS	r
70	Traffic Control	35,900
		4,400 CN
		3,500 CR
		11,000 FB 2,500 PB
		2,500 PB 14,000 SB
		500 TB


0 0 CT 0 FT 0 PT 0 ST 3
0 CT 0 FT 0 PT 0 ST 3 0 CR
0 CT 0 FT 0 PT 0 ST 3 0 CR
0 FT 0 PT 0 ST 3 0 CR
0 PT 0 ST 3 0 CR
0 ST 3 0 CR
3 0 CR
0 CR
OOT
3 CT
0 FT
0 PT
0ST
0
0 CT
0 FT
0 PT
0ST
0
0 0 FT
0ST
3
0 CT
9 FT
0 PT
4 ST
4
4 0 FT
4 ST
1
1ST
r:
CN
CR
3 CT
FB
9 FT
PB
PB
PB PT



<u> </u>	L	2025
ΓRA	\$x000	
TRAN	ISIT IMPROVEMENTS - SEPTA	
71	SEPTA Bridge, Track, Signal, and Infrastructure Improvements	3,419 3,419 CN
71A	SEPTA Bridge, Track, Signal, and Infrastructure Improvements-FY24	3,217 3,217 CT
71B	SEPTA Bridge, Track, Signal, and Infrastructure Improvements-FY23	3,342 3,342 CT
71C	SEPTA Bridge, Track, Signal, and Infrastructure Improvements-FY19	28 28 CT
71D	SEPTA Bridge, Track, Signal, and Infrastructure Improvements-FY15	1 1 CT
72	SEPTA Station and Parking Improvements	3,202 3,202 CN
72A	SEPTA Station and Parking Improvements-FY24	2,357 2,357 CT
72B	SEPTA Station and Parking Improvements-FY23	2,022 2,022 CT
73	SEPTA Passenger Information, Communications, and System Controls	44 44 CN
73A	SEPTA Passenger Information, Communications, and System Controls-FY24	44 44 CT
73B	SEPTA Passenger Information, Communications, and System Controls-FY23	95 95 CT
74	Rail Vehicle / Equipment Acquisition and Improvement Program	775 775 CN
74A	Rail Vehicle / Equipment Acquisition and Improvement Program-FY24	127 127 CT
TRANSIT IMPROVEMENTS - SEPTA		18,673 7,440 CN 11,233 CT
TRAI	NSIT	18,673 7,440 CN 11,233 CT

		2025
WAI	TER	\$x000
COLL	ECTOR SYSTEMS - CAPITAL	ı
75	Improvements to Collector System	281,000 100 FB 10 PB 100 SB 100 TB 270,690 XN 10,000 XR
75A	Improvements to Collector System-FY24	155,808 1,242 XR 154,566 XT
75B	Improvements to Collector System-FY23	84,733 7,215 XR 77,518 XT
75C	Improvements to Collector System-FY21	23,087 23,087 XT
COLL	ECTOR SYSTEMS - CAPITAL	544,628 100 FB 10 PB 100 SB 100 TB 270,690 XN 18,457 XR 255,171 XT
CONI	EYANCE SYSTEMS - CAPITAL	ľ
76	Improvements to Conveyance System	155,100 100 FB 10 PB 100 SB 144,890 XN 10,000 XR
76A	Improvements to Conveyance System-FY24	154,110 35,328 XR 118,782 XT

		2025
		\$x000
6B	Improvements to Conveyance System-FY23	93,735
		1,901 XR
		91,834 XT ■
6C	Improvements to Conveyance System-FY21	11,996
		11,996 XT ■
ON	EYANCE SYSTEMS - CAPITAL	414,941
	100 FB	
		10 PB
		100 SB
		144,890 XN
		47,229 XR 222,612 XT
<i>JENI</i>	ERAL - CAPITAL	
	E. Marilo	
77	Engineering and Material Support	22,100 23,100 XB
		22,100 XR
77A	Engineering and Material Support-FY24	5,931
		5,931 XR
77B	Engineering and Material Support-FY23	2,070
		2,070 XR
GENI	ERAL - CAPITAL	30,101
		30,101 XR
TREA	TMENT FACILITIES - CAPITAL	
78	Insurance who has Transferent Condition	201.000
0	Improvements to Treatment Facilities	301,000 50 FB
		50 SB
		288,905 XN
		11,995 XR
78A	Improvements to Treatment Facilities-FY24	392,900
	TO COMPANY OF THE PROPERTY OF	249 XR
		392,651 XT
'8B	Improvements to Treatment Facilities-FY23	140,112
	•	140, 112 XT
78C	Improvements to Treatment Facilities-FY22	70,437
		70,437 XT
78D	Improvements to Treatment Facilities-FY21	33,473
. 00		17,914 XR
		15,559 XT
		10,000 / 1



		2025
zoc)	\$x000
PHIL.	ADELPHIA ZOO - CAPITAL	Т
79	Philadelphia Zoo Facility and Infrastructure Improvements	9,000 2,000 CN 5,000 PB 2,000 SB
79A	Philadelphia Zoo Facility and Infrastructure Improvements-FY24	7,000 2,000 CT 5,000 PT
79B	Philadelphia Zoo Facility and Infrastructure Improvements-FY23	1,783 1,783 CT
79C	Philadelphia Zoo Facility and Infrastructure Improvements-FY22	6,764 1,764 CT 5,000 PT
PHILADELPHIA ZOO - CAPITAL		24,547 2,000 CN 5,547 CT 5,000 PB 10,000 PT 2,000 SB
ZOO		24,547 2,000 CN 5,547 CT 5,000 PB 10,000 PT 2,000 SB