City of Philadelphia



AN ORDINANCE

Amending Bill No. 180162 (approved June 21, 2018), entitled "An Ordinance to adopt a Capital Program for the six Fiscal Years 2019-2024 inclusive."

THE COUNCIL OF THE CITY OF PHILADELPHIA HEREBY ORDAINS:

SECTION 1. Exhibit "A" to Bill No. 180162 (approved June 21, 2018) is amended to read as set forth in Exhibit "A" attached hereto.

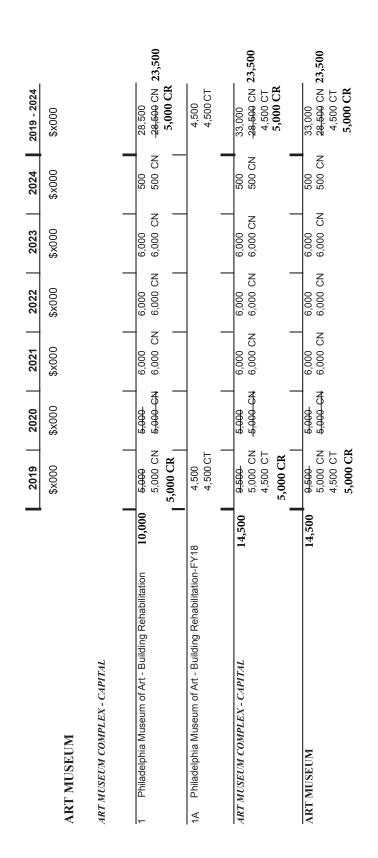
Key: Strikethrough denotes deletion.

Bold denotes addition.

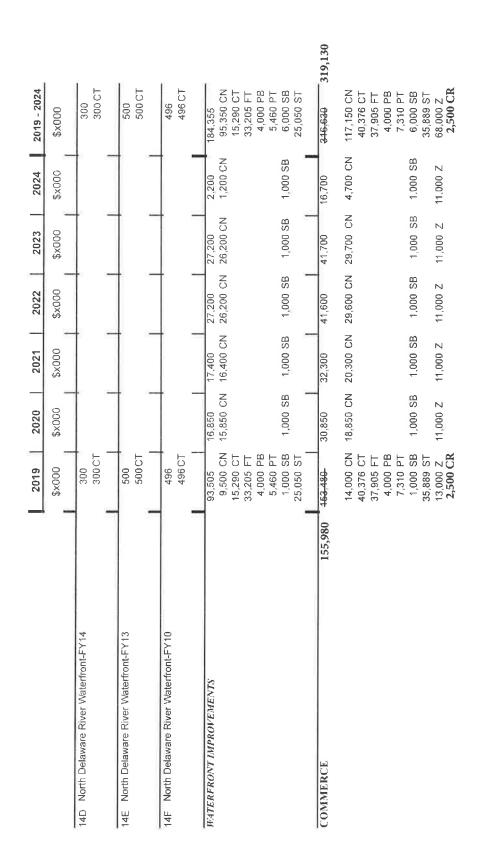
Only pages being amended are shown here.

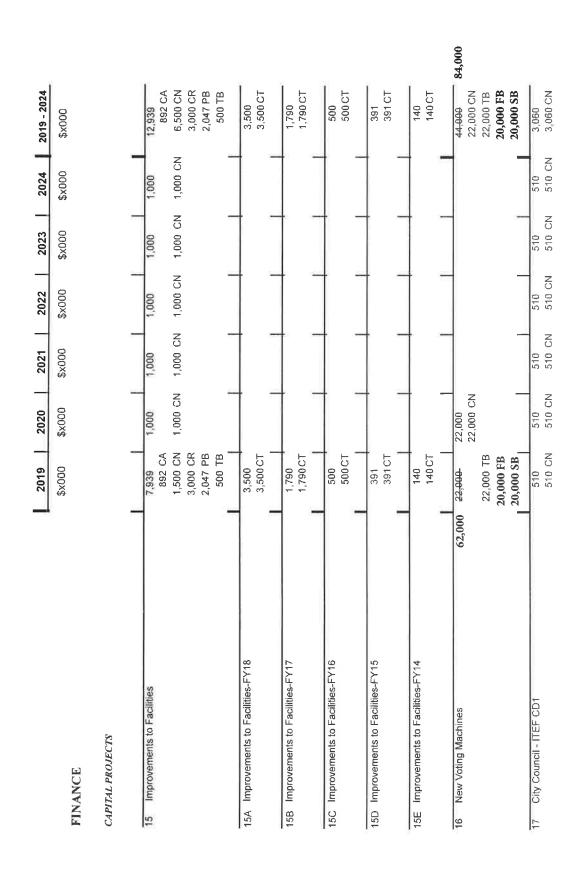
Ž	TABLE 2: SOURCES OF FUNDS	-	=	-	=	=	=	=		
			2019	2020	2021	2022	2023	2024	2019 - 2024	,.
			\$×000	\$×000	\$×000	\$x000	\$x000	\$x000	\$x000	100
	City Funds-Tax Supported									998
CT	Carried Forward Loans		444,158						444,158	
CR	Operating Revenue	77,336	45,436	12,000	12,000	12,000	12,000	12,000	105,436	137,336
S	New Loans		173,980	213,875 208,875	179,257	178,830	163,796	128,372	1,038,110	1,033,110
CA	Prefinanced Loans	12,411	11,911						11,911	12,411
V	PICA Prefinanced Loans	4,839	4,004						4,004	4,839 Œ
	City Funds-Self Sustaining									ı
XT	Self Sustaining Carry Forward Loans		359,101						359,101	
X	Self Sustaining Operating Revenue		136,187	38,781	52,888	59,388	58,854	59,557	405,655	
X	Self Sustaining New Loans		736,214	748,841	775,482	771,978	778,809	784,701	4,596,025	-
	Other City Funds									. •)
Z	Revolving Funds		13,000	11,000	11,000	11,000	11,000	11,000	68,000	,
	Other Than City Funds									
TT	Carried Forward Other Govt		6,584						6,584	
TO	Other Governments Off Budget		1,060	1,431	1,421	1,315	1,422	1,493	8,142	
TB	Other Governments/Agencies		24,000	200	200	200	200	200	25,300	
S	Carried Forward State		189,823						189,823	•
SO	State Off Budget		179,719	209,756	195,147	193,677	200,226	203,637	1,182,162	
SB	State	54,500	32,500	42,825	31,429	25,948	31,454	31,483	195,639	217,639
PT	Carried Forward Private		105,526						105,526	-
PB	Private		83,787	74,971	74,122	73,475	71,042	70,108	447,505	r
FI	Carried Forward Federal		320,882						320,882	
F0	Federal Off Budget		36,161	105,802	10,228	4,092		16,000	172,283	
FB	Federal	111,011	89,011	96,393	95,891	75,948	101,599	101,694	-560,536	582,536

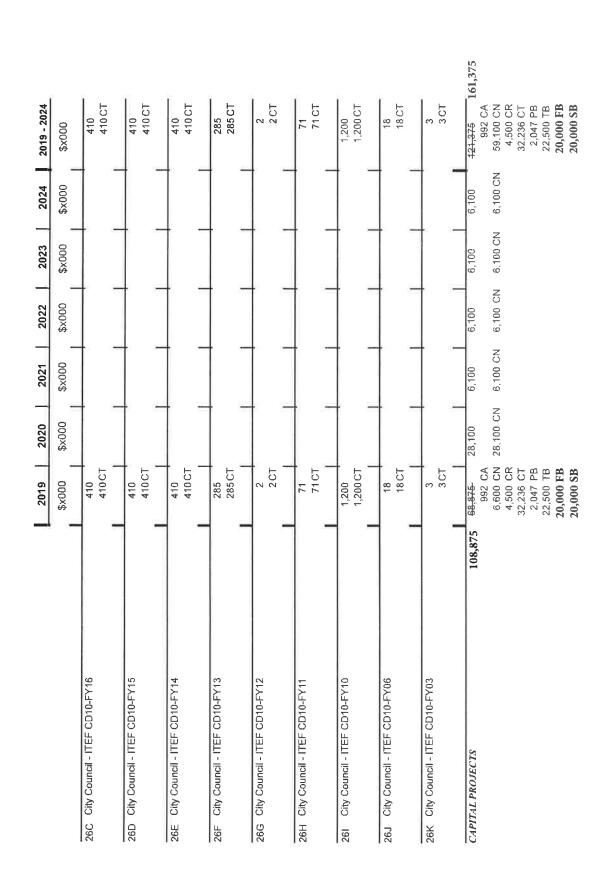
L FUNDS	2,993,044	1,556,175	1,439,065	1,407,851	1,430,402	1,420,245	10,246,782
	3 070 279	1 551 175					10 319 017

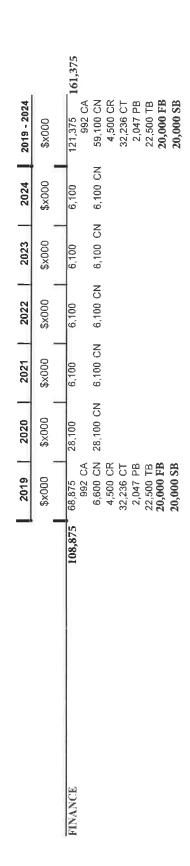


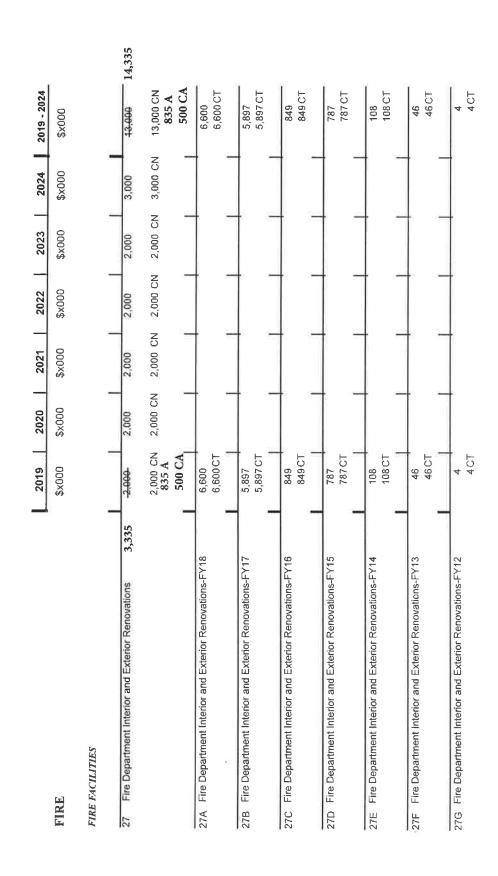
	2019	2020	2021	2022	2023	2024	2019 - 2024	
COMMERCE	\$×000	\$×000	\$x000	\$x000	\$×000	\$x000	\$×000	
COMMERCIAL DEVELOPMENT			,		9			
6 Neighborhood Commercial Centers - Site Improvements 4,000	1,500-	1,500	2,000	2,000	2,500	2,500	12,000	14,500
	1,500 CN 2,500 CR	1,500 CN	2.000 CN	2.000 CN	2,500 CN	2,500 CN	12,000 CN 2,500 CR	
6A Neighborhood Commercial Centers - Site Improvements-FY18	1,299 1,299 CT	-					1,299 1,299 CT	
6B Neighborhood Commercial Centers - Site Improvements-FY17	7,000 7,000CT	7				_	7.000 7,000 CT	
6C Neighborhood Commercial Centers - Site Improvements-FY16	10.189 5,000 CT 1,850 PT 3,339 ST	-	_			_	10,189 5,000 CT 1,850 PT 3,339 ST	
6D Neighborhood Commercial Centers - Site Improvements-FY15	3,931 3,931CT	-	-	_	-	-	3,931 3,931 CT	
6E Neighborhood Commercial Centers - Site Improvements-FY14	1,930 1,930CT		-		-	_	1,930 1,930 CT	
6F Neighborhood Commercial Centers - Site Improvements-FY13	16 16CT					_	16 16 CT	
6G Neighborhood Commercial Centers - Site Improvements-FY12	110 110CT	-	-		-	_	110 110CT	
COMMERCIAL DEVELOPMENT 28,475	26,976 1,500 CN 19,286 CT 1,850 PT 3,339 ST 2,500 CR	1,500 CN	2,000 2,000 CN	2,000 2,000 CN	2,500 CN	2,500 2,500 CN	36,476 12,000 CN 19,286 CT 1,850 PT 3,339 ST 2,500 CR	38,975

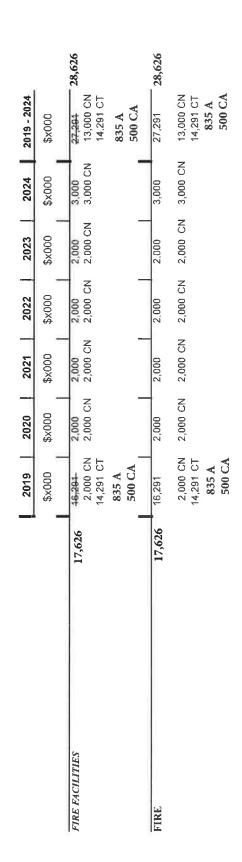








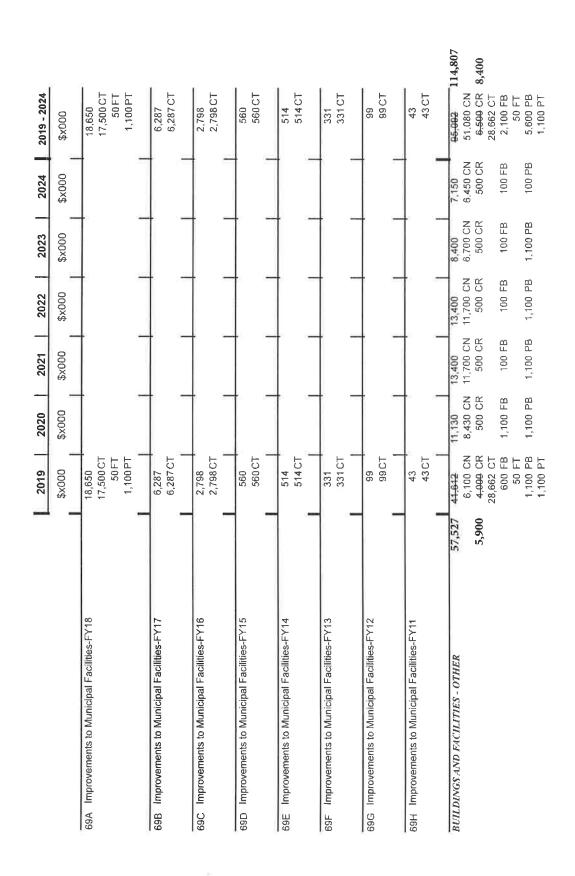












		0100	0000	1	-	-			
		5013	70707	1707	7707	2023	2024	2019 - 2024	
		\$x000	\$x000	\$x000	\$x000	\$x000	\$x000	\$x000	
				-			_		
UBLIC PROPERTY	57,527	55.627	14,930	13,400	13,400	8,400	7,150	112,907	114,807
		9,600 CN	11,930 CN	11,700 CN	11,700 CN	6,700 CN	6,450 CN	58,080 CN	
	5,900	4,000 CR	500 CR	500 CR	500 CR	500 CR	500 CR		8,400
		38,877 CT						38,877 CT	
		600 FB	1,100 FB	100 FB	100 FB	100 FB	100 FB	2,100 FB	
		50 FT						50 FT	
		1,100 PB	1,100 PB	1,100 PB	1,100 PB	1,100 PB	100 PB	5,600 PB	
		1,100 PT						1,100 PT	
		300 TB	300 TB					600 TB	

City of Philadelphia

BILL NO. 180999 continued	Certified Copy

City of Philadelphia

BILL NO. 180999 continued

Certified Copy

CERTIFICATION: This is a true and correct copy of the original Bill, Passed by the City Council on December 13, 2018. The Bill was Signed by the Mayor on December 19, 2018.

Michael A. Decker

Michael a Decher

Chief Clerk of the City Council